

# Product catalogue 2021



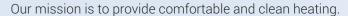
# KOSPEL - Who we are

The history of Kospel company dates back to 1990. Investments in modern technologies and emphasis on own product solutions allowed the family company to become one of the largest manufacturers of electric heating equipment in Europe within 30 years.

Our devices are delivered to 57 countries. Such as impressive development was ensured by a focus on innovation, technology development and exceptional care for customer relations based on trust.

Since November 2019 we are a member of Viessmann group.

#### MISSION




By implementing cutting-edge technologies and the highest quality standards, we offer heating devices which are distinguished by their functionality, design, energy efficiency and the possibility of using renewable energy sources.

#### VISION

V 13101

We want to be the most important European manufacturer of innovative, energy-efficient and environmentally friendly heating systems.

## **OUR VALUES**



- We are constantly developing we develop technologies and products, we think long-term. We constantly analyze how to work more effectively and improve the quality of our work.
- We are committed we build close relations with our business partners, we solve problems together, we are connected with the company and we are fully committed to our duties. We are listening to our user's needs.
- We are authentic we inform honestly about the values of our products, relations with our partners are based on reliability and loyalty. We manufacture devices using many years of experience and wide technological potential.
- We are flexible we offer a range of products that allows for optimal selection in relation to user's needs. We provide our partners with support adjusted to the individual needs of the local market.



# content

- Electric instantaneous water heaters4-13
- Storage water heaters 14-17
- Electric boilers 18-24
- Domestic hot water cylinders 26-40
- Magnetic descalers41
- Heat pumps42-44
- Solar collectors 46-50

KOSPEL S. A. reserves the right to make technical changes aimed at improvement of products that will not be shown in this catalogue.



## **HISTORY**

1990

Establishment of Koszalin Electronic Company KOSPEL. The first registered office by Szczecińska street.

1998

The move to newly built office and production building by Olchowa 1 street.

2007



The purchase of production facility in Damnica by Słupsk. Start of domestic hot water cylinders production.

2012



Purchase of production halls and warehouses in Karlino.

2005



00000

Start of production in the facility by Bowid 24 street.

2020



Completion of the construction of a modern production hall in Koszalin with the area of approximately 15.000 square meters.

# Electric instantaneous water heaters

Single-phase and three-phase - depending on your needs and the type of installation

#### Advantages:

- energy consumption only at the time of use
- no energy loss resulting from storage of hot water in tank
- energy efficiency class A
- small, compact size allows easy installation near the water outlet (higher water efficiency)
- users are not limited to the hot water stored in the tank they can produce an endless amount of hot water on demand
- they do not require an additional gas connection or chimney
- easy to install
- safe in operation
- no risk of pollution
- no risk of explosion or carbon monoxide poisoning











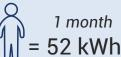
# Electric instantaneous water heaters - worth to know

#### Savings



5 min = 1 kWh






Electric instantaneous water heaters offer an energy efficient way to heat water - water is heated only when hot water tap is turned on, which ensures low heat losses and low electricity consumption.

During 5 min. shower, electric instantaneous water heater uses around 1kW.

Estimated use of electricity during the heating of water for 1 person is around 52kWh.

\* The average storage water heater with 80l capacity has losses of electricity around 1,5kW/24h, so around 550kWh per year.

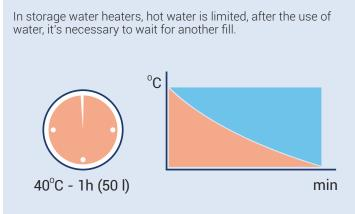


#### Hot water immediately and with no limits

Electric instantaneous water heaters ensure hot water immediately and users are not limited to the hot water stored in the tank.

OC

40°C - 3 sec. min

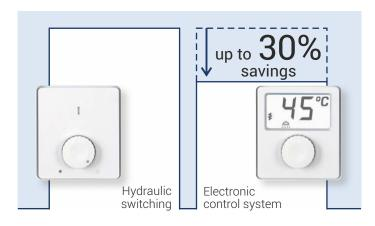


#### Safety

Electric instantaneous water heaters are clean and they are safe in operation.

#### Comfortable and low electricity consumption

Electric instantaneous water heaters offer an energy efficient way to heat water. They ensure low heat losses and low electricity consumption.



#### Low installation cost

Electric instantaneous water heaters are easy to install, they do not require an additional gas connection or chimney.





#### Power selection of electric instantaneous water heaters









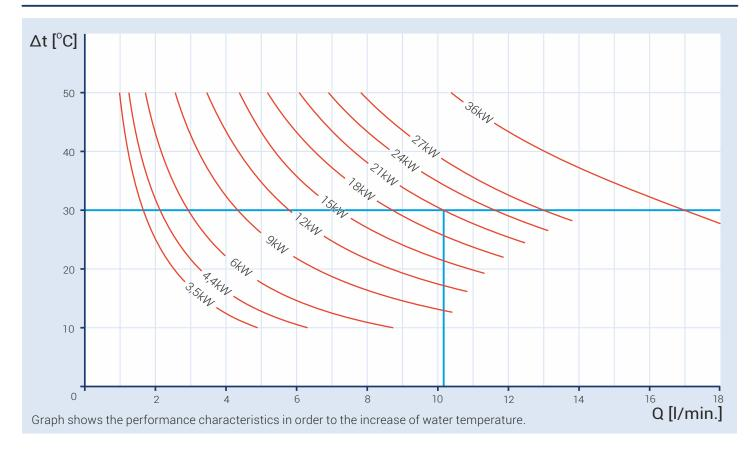
from 3,5kW

from 5,5kW

summer houses - from 5,5kW all year - from 12kW

from 18kW

#### Performance characteristics of electric instantaneous water heaters



#### Fine-stream spray head

Guarantees comfortable use and savings up to 50%.



#### Magnetic descaler

Magnetic descaler extends the life of water appliances and water piping systems. It eliminates limescale from water appliances and dishes. Preserves mineral content of drinking water.



# Electric instantaneous water heaters

# EPS2



Small in size, inexpensive to install, ideal for summer houses, offices or bars.

# EPS2.P ()KOSPEL ()KOSPEL ()A

#### Application





EPS2 from 3,5kW

#### EPS2 5,5kW

#### Most important advantages

#### EPS2

#### Mixer tap included in the set

- nonpressure appliance
- three-way tap included in the set

#### Fine-stream spray head

- comfortable use
- savings on water and energy up to 50%

#### Power switch

the power switch in 5,5kW / 4,4kW

#### Supply cord

- connecting cord 1,2 m
- connection to the electrical terminal block

#### EPS2.P

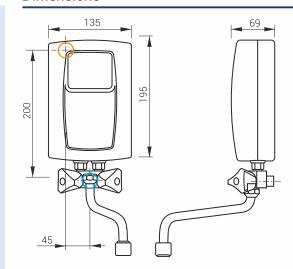
#### Fine-stream spray head

- comfortable use
- savings on water and energy up to 50%

#### Mixer tap included in the set

- nonpressure appliance
- three-way tap included in the set

#### **Dimensions**



Inlet and outlet section: 1/2"

old water inlet

electric cable connection point

Туре	Rated power / Rated voltage	Supply water pressure (MPa)	Rated current (A)	Min. connecting wires section (mm²)	Efficiency (Δt=30°) (l/min.)
EPS2-3,5	3,5 kW / 230V~	0,12 - 0,6	15,2	3 x 1,5	1,7
EPS2-4,4	4,4 kW / 230V~	0,12 - 0,6	19,1	3 x 2,5	2,1
EPS2-5,5	5,5 kW / 230V~	0,12 - 0,6	23,9	3 x 2,5	2,6
EPS2.P-4,4	4,4 kW / 230V~	0,12 - 0,6	19,1	3 x 2,5	2,1
EPS2.P-5,5	5,5 kW / 230V~	0,12 - 0,6	23,9	3 x 2,5	2,6



# Electric instantaneous water heaters

# EPO2







Compact heater ideal for washbasin or sink.

#### Application







kW from 4,4kW

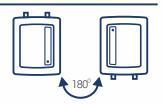
#### Most important advantages

#### Universal mounting

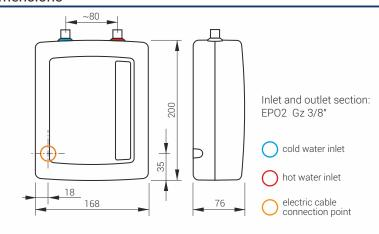
 can be installed in any position, above or below the sink

#### Fine-stream spray head

- comfortable use
- savings on water and energy up to 50%



#### **Dimensions**



Туре	Rated power / Rated voltage	Supply water pressure (MPa)	Rated current (A)	Min. connecting wires section (mm²)	Efficiency (Δt=30°) (l/min.)
EP02-3	3,5 kW / 230V~	0,12 - 0,6	15,2	3 x 1,5	1,7
EP02-4	4,4 kW / 230V~	0,12 - 0,6	19,1	3 x 2,5	2,1
EP02-5	5,5 kW / 230V~	0,12 - 0,6	23,9	3 x 2,5	2,7
EP02-6	6,0 kW / 230V~	0,12 - 0,6	26,1	3 x 4	2,9

#### **Application**





# EPME electronic LCD







Electronically controlled heater with LCD display at the best price.

#### Most important advantages

#### LCD display

- the inlet and outlet temperature
- the water flow rate
- power with which the unit currently heats

#### Electronic control

- stability and smooth regulation water temperature
- the possibility to set temperature from 30°C to 60°C (1°C step)

#### Copper shielded heating elements

- reliable technology
- long life operation and resistance to water decay and air bubbles

#### The possibility to re-heat already pre-heated water

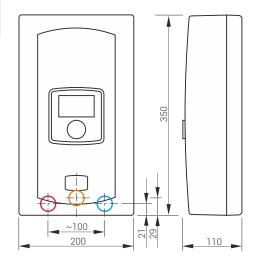
• inlet water temperature up to 60°C

#### Temperature lock

- allows the user to save the maximum temperature
- in order to protect children against burn injuries

#### Memory of three most commonly used temperatures

#### **Dimensions**



Inlet and outlet section Gz 1/2"

- oold water inlet
- not water inlet
- electric cable connection point

Туре	Rated power / Rated voltage	Supply water pressure (MPa)	Rated current (A)	Min. connecting wires section (mm²)	Efficiency (Δt=30°) (l/min.)
EPME-5,5-9,0*	5,5-9,0 kW / 230V ~	0,1 - 0,6	24,0-39,3*	3 x 2,5 - 3 x 6*	2,7 - 4,3*

<sup>\* 8</sup> powers in one heater. At the first start-up, the maximum power must be set. Parameters of the electrical installation must comply with the selected power.



#### **Application**

# KDE3 electronic



Electronically controlled heater.

# from 9kW





from 12kW

from 18kW

#### Most important advantages

#### Electronic control system

- stability and smooth regulation of water temperature
- the possibility to regulate water temperature from 30°C to 60°C (1°C step)

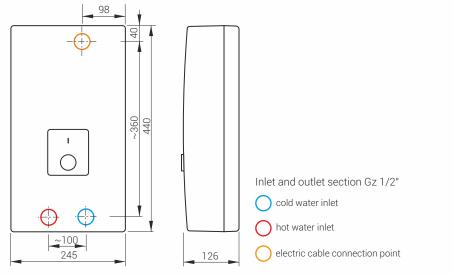
#### 4 powers in 1 heater

- allows the user to select desired power level
- not applicable for 27kW version

#### The possibility to re-heat already pre-heated water

• inlet water temperature up to 60°C

#### **Dimensions**



Туре	Rated power / Rated voltage	Supply water pressure (MPa)	Rated current (A)	Min. connecting wires section (mm²)	Efficiency (Δt=30°) (l/min.)
KDE3-09/12/15	9/11/12/15 kW / 400V 3~	0,1 - 1,0	3x13,0/15,9/17,3/21,7	4 x 1,5/2,5/2,5/2,5	4,3/5,2/5,8/7,2
KDE3-18/21/24	17/18/21/24 kW / 400V 3~	0,1 - 1,0	3x24,6/26,0/30,3/34,6	4 x 4/4/4/6	8,1/8,7/10,1/11,6
KDE3-27	27 kW / 400V 3~	0,1 - 1,0	3x39,0	4 x 6	13,0



# KDE5



Electronically controlled heater with LCD display.

#### **Application**







from 18kW

from 9kW from 12kW

Most important advantages

#### LCD display

- inlet and outlet temperatures
- water flow rate
- unit power

#### Electronic control system

- stability and smooth regulation of water temperature
- the possibility to set temperature from 30°C to 60°C (1°C step)

#### 4 powers in 1 heater

allows the user to select desired power level (not applicable for 27kW)

#### The possibility to re-heat already pre-heated water

the temperature output until 60°C

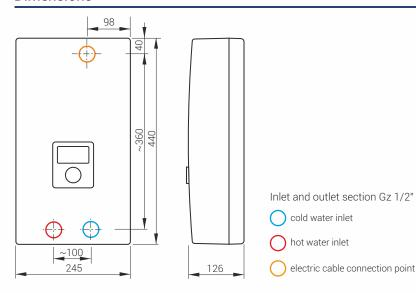
#### Temperature lock

- allows the user to save the maximum temperature
- it protects children against burn injuries

#### Temperature memory

• allows the user to save three most frequently used water temperatures

#### **Dimensions**



Туре	Rated power / Rated voltage	Supply water pressure (MPa)	Rated current (A)	Min. connecting wires section (mm²)	Efficiency (Δt=30°) (I/min.)
KDE5-09/12/15.LCD	9/11/12/15 kW / 400V 3~	0,1 - 1,0	3x13,0/15,9/17,3/21,7	4 x 1,5/2,5/2,5/2,5	4,3/5,2/5,8/7,2
KDE5-18/21/24.LCD	17/18/21/24 kW / 400V 3~	0,1 - 1,0	3x24,6/26,0/30,3/34,6	4 x 4/4/4/6	8,1/8,7/10,1/11,6
KDE5-27.LCD	27 kW / 400V 3~	0,1 - 1,0	3x39,0	4 x 6	13,0



#### Instantaneous water heaters accessories

Туре	Description
BATERIA.EPS	Chrome mixer tap (without faucet) for EPS Twister
PERL.GW.WEW.CHROM	Fine-stream spray head (chrome, internal thread)
PERL.GW.ZEW.CHROM	Fine-stream spray head (chrome, external thread)
PRZYŁĄCZA.PP.GÓRA	Top connections (copper)
PRZYŁĄCZA.PP.DÓŁ	Bottom connections (copper)
WYLEWKA.150.CHROM	150 mm KOSPEL chrome faucet
WYLEWKA.250.CHROM	250 mm KOSPEL chrome faucet
WYLEWKA.300.CHROM	300 mm KOSPEL chrome faucet
WYLEWKA.PRYSZNICOWA	Shower fine-stream spray head



# Electric storage water heaters

#### Advantages:

- the cheapest and easiest solution to install
- no additional gas connection or chimney required
- easy connection to the electrical installation 230V
- the highest quality thanks to fully automated enamelling powder technology
- safe in operation
- no risk of pollution
- no risk of explosion or carbon monoxide poisoning









#### **Application**

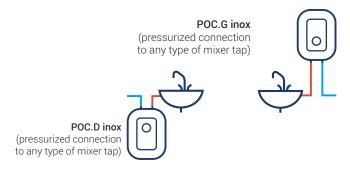
## POC 10 inox



(IP24)



Water heaters for washbasin with the tank made of stainless steel.



#### Most important advantages

#### Stainless steel tank

- resistant to corrosion
- no need to change an anode regularly

#### Efficient immersion heater of 2000W

- 5,5 min for 5l
- 11 min for 10l (water heating 10°-40°C)

#### Energy efficiency class A

very low energy losses

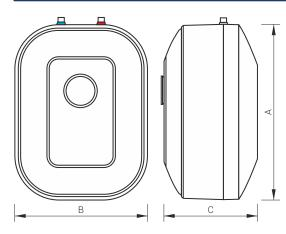
#### Comfortable temperature control

smooth temperature range from 23-70°C

# POC 5 inox



#### **Dimensions**



Inlet and outlet section Gz 1/2"

old water inlet

hot water inlet

Type	А	В	С
POC-5	427	285	163
POC-10	470	329	239

Туре	Rated power / Rated voltage	Max supply water pressure (MPa)	Capacity (l)	Heating time Δt = 30°C (min.)
POC.D-5	2 kW / 230V	0,6	5	5,5
POC.G-5	2 kW / 230V	0,6	5	5,5
POC.D-5 600W	0,6 kW / 230V	0,6	5	18
POC.D-10	2 kW / 230V	0,6	10	11
POC.G-10	2 kW / 230V	0,6	10	11



#### Storage water heaters accessories

Туре	Description
BATERIA.POC.Gb	Chrome mixer tap (with faucet) and connection pipes for POC.G



# Electric central heating flow boilers

#### Advantages:


- comfortable source of heating at your home
- safe and clean in service
- eco-friendly source of heating, perfect to the co-operation with photovoltaics
- does not require gas connection
- perfect solution for energy-saving constructions
- does not require chimney, boiler room nor solid fuel storage
- weather control ensures high comfort of use and maintenance-free operation
- are widely used to support heating systems based on fireplace or solid fuel heat source
- with low operation running costs, electric boilers provide higher comfort of heating and guarantee anti-freezing temperature during absence of the users
- combine compact size with esthetic design and may be easily mounted in the most convenient place







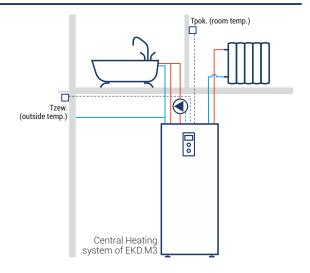




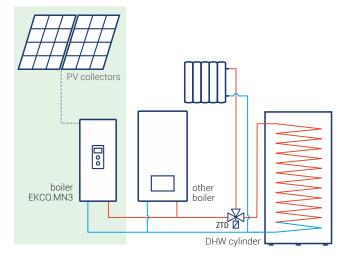
# Electric boilers - worth to know

#### Modern electric heating

The diagram shows EKD.M3 in Central Heating system. The boiler also controls the circulation pump.



#### Free energy from PV installation

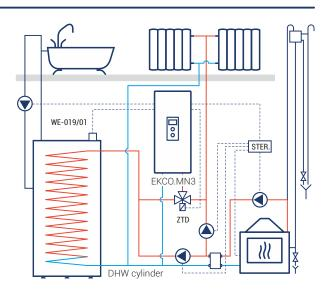


Electric boiler is a device which can be used for current central heating system. Electric boiler in connection to PV installation ensures using free energy.

#### High operation comfort

Electric boiler may co-operate parallely with other gas boiler or oil boiler as an alternative heat source. Such installation is very useful in emergency situations or during the off-peak energy tariff.

Graph shows the co-operation of electric boiler with water jacket fireplace or with solid fuel boiler. Such compilation ensures low maintenance costs combined with high usage comfort.




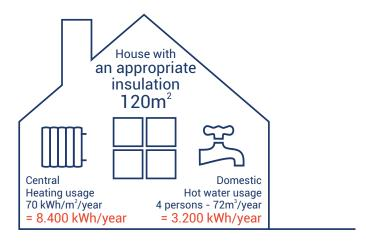



#### Costs of electric heating

Costs of electric heating depend on the insulation of building. It's also important to choose proper energy tariff.

The diagram shows an example of using energy in houses with the surface of  $120m^2$ . For the calculation, it was adopted the using of  $1,5m^3$  domestic hot water per 1 person.







# EKCO.LN3 EKCO.L3

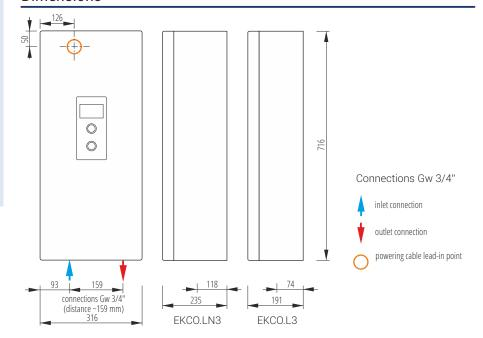


Boilers in basic configuration.

#### Most important advantages

- Automatically modulates the power of immersion heaters dependent on the heat demand
- Panel control allows heating water temperature range from 20 to 85°C
- Co-operation with central heating and DHW cylinder
- Equipped with an expansion vessel 5 liters and circulation pump (EKCO.LN3)
- In cooperation with a hot water cylinder there is possible water temperature control and turning-on circulation pump in accordance with the set daily and weekly programs

#### **Dimensions**



#### Technical data

EKCO.LN3 - model - with an expansion vessel

Type	Rated power	Rated voltage	Rated electrical energy demand (A)	Minimal wires cross-section (mm²)
EKCO.LN3 - 04/06/08	NO 04/06/00 4/6/0 kW		17,4/26,1/34,8	3 x 2,5/4/6
ENCO.LINS - 04/00/06	8 4/6/8 kW	400V 3~	5,8/8,7/11,6	5 x 2,5/2,5/2,5
EKCO.LN3 - 12/16/20/24	12/16/20/24 kW	400V 3~	3 x 17,4/23,1/28,8/34,6	5 x 2,5/4/4/6

EKCO.L3 - model - without an expansion vessel

Туре	Rated power	Rated voltage	Rated electrical energy demand (A)	Minimal wires cross-section (mm²)
EKCO.L3 - 04/06/08	4/6/8 kW	230V~	17,4/26,1/34,8	3 x 2,5/4/6
EKCU.L3 - U4/U0/U8	4/0/8 KVV	400V 3~	5,8/8,7/11,6	5 x 2,5/2,5/2,5
EKCO.L3 - 12/16/20/24	12/16/20/24 kW	400V 3~	3 x 17,4/23,1/28,8/34,6	5 x 2,5/4/4/6

#### Additional equipment

Туре	Photo	Description
CZUJNIK WE-019/01	0	Temperature sensor in DHW cylinder
ZAWÓR.KOT.VC6013		Three-way valve - 3/4" for the co-operation with DHW cylinder

Boilers should be additionally equipped with room thermostat regulators, which ensures cost-efficient and user-friendly operation.



# EKCO.MN3 EKCO.M3

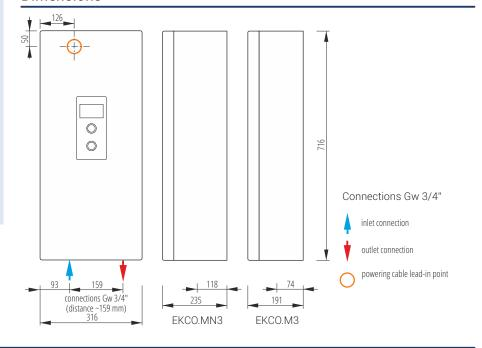


Boilers with weather compensation.

#### Most important advantages

- Weather compensation with the function of automatic reaction to temperature changes external ensures the most energy-efficient operation of the boiler
- The possibility of programming room temperature daily and weekly
- The possibility of water temperature control and turning-on circulation pump in accordance with the set daily and weekly programs
- The co-operation with any installation and a hot water cylinder
- Equipped with a circulation pump and an expansion vessel 5 liters (EKCO.MN3)

#### **Dimensions**



#### Technical data

EKCO.MN3 - model - with an expansion vessel									
Type	Rated power		Rated electrical energy demand (A)	Minimal wires cross-section (mm²)					
EKCO.MN3 - 04/06/08	4/6/8 kW	230V~	17,4/26,1/34,8	3 x 2,5/4/6					
	4/0/0 KVV	400V 3~	5,8/8,7/11,6	5 x 2,5/2,5/2,5					
FKC0.MN3 - 12/16/20/24	12/16/20/24 kW	400V 3~	3 x 17.4/23.1/28.8/34.6	5 x 2.5/4/4/6					

#### EKCO.M3 - model - with no expansion vessel


Туре	Rated power	Rated voltage Rated electrical energy demand (A)		Minimal wires cross-section (mm²)
EVCO M3 04/06/09	4/6/8 kW	230V~	17,4/26,1/34,8	3 x 2,5/4/6
EKCO.M3 - 04/06/08	4/0/8 KVV	400V 3~	5,8/8,7/11,6	5 x 2,5/2,5/2,5
EKCO.M3 - 12/16/20/24	12/16/20/24 kW	400V 3~	3 x 17,4/23,1/28,8/34,6	5 x 2,5/4/4/6

#### Additional equipment

Туре	Photo	Description
CZUJNIK WE-019/01	O	Temperature sensor in DHW cylinder
ZAWÓR.KOT.VC6013		Three-way valve - 3/4" for the co-operation with DHW cylinder



## EKD.M3

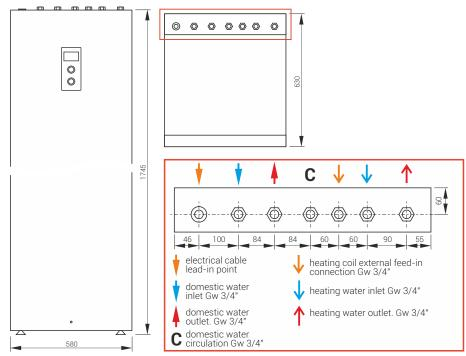


Bi-functional boiler with built in weather compensation and domestic hot water storage tank.

#### Most important advantages

- The entire boiler room integrated in one housing contains electric boiler with weather control, hot water tank with capacity 130l, expansion vessels and other necessary fittings
- It does not take much space, modern compact design easy to assemble
- Weather compensation ensures automatic boiler respond to the changes of outside temperature. This allows for maintenance-free and energy efficient boiler operation
- The boiler control allows you to program the running time and the water temperature in the tank according to your individual needs, which ensures the most economical use of the appliance
- The possibility to set daily and weekly temperature
- The possibility to set temperature in domestic hot water storage tank and turn on the circulation pump

#### **Dimensions**



#### Technical data

Model EKD.M3 - bi-functional boiler with weather compensation

Туре	Rated power / Rated current		Rated electrical energy Minimal wires cross- Do demand (A) section (mm²)		Domestic water exchanger heating time Δt 40°C (min.)	Anode type	
EKD.M3 - 04/06/08	4/6/8 kW	230V~	17,4/26,1/34,8	3 x 2,5/4/6	107/72/54	AMW.660	
		400V 3~	5,8/8,7/11,6	5 x 2,5/2,5/2,5	107/72/54		
EKD.M3 - 12/16/20/24	12/16/20/24 kW / 400V 3~		3 x 17,4/23,1/28,8/34,6	5 x 2,5/4/4/6	36/29/24/18	AMW.660	



# EKCO.TM

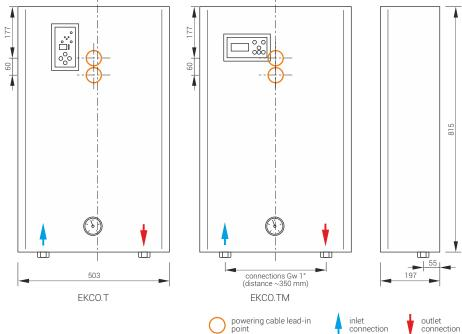


High power boilers.

#### Most important advantages

- EKCO.T model high power boiler, intended for central heating system and hot water cylinders
- EKCO.TM model high power boiler with weather compensation can work on one or two central heating systems and also with hot water cylinder
- Can co-operate with other boilers in cascade connection (EKCO.TM as a master boiler, EKCO.T as a slave boiler)
- Temperatre range available: from 40°C do 85°C
- High power boilers are equipped with two heating elements to extend the lifespan of the unit
- EKCO.T boilers should be additionally equipped with room thermostat regulators, which ensure cost-efficient and user friendly operation
- Water temperature in cylinder can be set on the front panel if the WE-008 temperature sensor is applied

#### **Dimensions**



#### Technical data

#### EKCO.T - high power boilers in basic configuration

5 1			
Туре	Rated power / Rated voltage	Rated electrical energy demand (A)	Minimal wires cross-section (mm²)
EKCO.T-30	30kW /400V 3N~	3x43,3	5x10
EKCO.T-36	36kW /400V 3N~	3x52	5x10
EKCO.T-42	42kW /400V 3N~	3x60,6	5x10
EKCO.T-48	48/kW /400V 3N~	3x69,3	5x16

Please, note! EKCO.T boilers must be additionally equipped with temperature sensor, and in case of co-operation with water cylinder with three-way valve and temperature sensor WE-008.

#### EKCO.TM - high power boilers with weather compensation

Type	Rated power / Rated voltage	Rated electrical energy demand (A)	Minimal wires cross-section (mm²)
EKCO.TM-30	30kW /400V 3N~	3x43,3	5x10
EKCO.TM-36	36kW /400V 3N~	3x52	5x10
EKCO.TM-42	42kW /400V 3N~	3x60,6	5x10
EKCO.TM-48	48/kW /400V 3N~	3x69,3	5x16

Please, note! In case of co-operation with water cylinder EKCO.TM boilers must be additionally equippd with three-wa valve and temperature sensor WE-008.

#### Additional equipment

Туре	Photo	Description
CZUJNIK WE-008	O	temperature sensor for EKCO.T and EKCO.TM ( to measure temperature in cylinder)




# Domestic hot water cylinders

#### Advantages:

- automation provides full repeatibility of the process and high precision
- traditional wet enamelling technology improves the quality of enamel coat and ensures long-lasting cylinder operation
- tanks are made of a high quality steel purchased from our verified suppliers
- each device undergo leakage tests and coating checks quality control
- high quality thermal insulation and esthetic design
- effective thickness of thermal insulation minimises energy losses
- esthetic design and resistance to mechanical damage









#### SN



Vertical hot water cylinder with heating coil, designed for wallhanged installation.

#### Most important advantages

#### High thermal insulation

- 35 mm made of polyurethane foam
- energy losses, which are even 20% lower in comparison to other cylinders available on the market

#### Advanced production technology

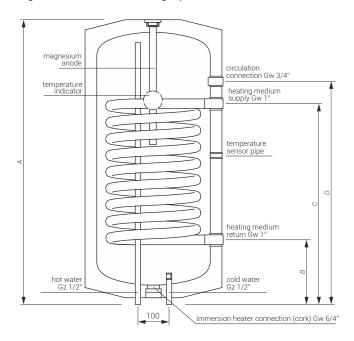
- welding and enamelling are the key factors in cylinder production process
- automation provides full repeatibility of the process and high precision
- evenly applied layer of enamel with optimal thickness creates the highest quality protection against corrosion

#### Unbeatable quality

- products are made of the steel grades selected by our verified suppliers
- each device undergo leakage tests and coating checks quality control

#### **Dimensions**

SN.L - cylinder with heating coil's connections in the left part of the tank SN.P - cylinder with heating coil's connections in the right part of the tank



#### Additional equipment

Immersion heaters can be installed in the cylinder:

GRW-1,4kW/230V; GRW-2,0kW/230V; GRW-3,0/230V lub GRW-4,5kW/400V.

	Diameter (mm)	(mm)	(mm)	(mm)	(mm)
SN.L-80 SN.P-80	460	978			
SN.L-100 SN.P-100	460	1124	226	702	778
SN.L-120 SN.P-120	460	1294			

Туре	Storage capacity (I)	Surface area of coil(m²)	Rated pressure (storage / coil) (MPa)	Power of coil** (kW)	Thickness / material / type of insulation (mm)***	Stand-by-losses**** (W)	Anode type
SN.L-80	85	0,8	0,6 / 1,0 MPa	24	35/PUR/NR	50	AMW.400
SN.L-100	102	0,8	0,6 / 1,0 MPa	24	35/PUR/NR	55	AMW.660
SN.L-120	125	0,8	0,6 / 1,0 MPa	24	35/PUR/NR	65	AMW.660
SN.P-80	85	0,8	0,6 / 1,0 MPa	24	35/PUR/NR	50	AMW.400
SN.P-100	102	0,8	0,6 / 1,0 MPa	24	35/PUR/NR	55	AMW.660
SN.P-120	125	0,8	0,6 / 1,0 MPa	24	35/PUR/NR	65	AMW.660

- \*\* Following parameters 80/10/45 C (heating water temp./ feed water temp.) domestic water temp.), flow rate of heating water though the coil 2,5 m³/h.
- \*\*\* Insulation: R- to be dismounted, NR- not to be dismounted.
- \*\*\*\* In line with EU Commission resolution no. 812/2013, 814/2013.



#### **SWK**



Cylinders with single heating coil, all connections at the top side only. Dedicated for installation under wall-hanged central heating boiler.

#### Most important advantages

#### Energy efficiency class A

SWK.A cylinder ensures highest thermal insulation class.

 heat losses are reduced up to 50%! Comparing to efficiency class C it saves up to 320 kWh annually

#### High thermal insulation and esthetics

- A class 65 mm insulation, made of polyurethane foam
- esthetic design and resistance to mechanical damage as cylinder's casing is made out of solid ABS material

#### Advanced technology production

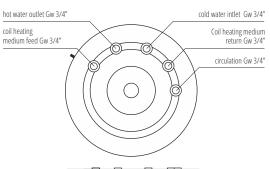
- automation provides full repeatibility of the process and high precision
- evenly applied layer of enamel with optimal thickness creates the highest quality protection against corrosion

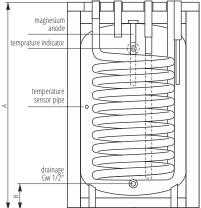
#### Unbeatable quality

- products are made of the steel grades selected by our verified suppliers
- each device undergo leakage tests and coating checks quality control

#### **Dimensions**

type SWK






	Diameter (mm)	A (mm)	B (mm)
SWK-100.A	595	906	127
SWK-120.A	595	1018	127
SWK-140.A	595	1140	127

Туре	Storage capacity (I)	Surface area of coil (m²)	Rated pressure (storage / coil) (MPa)	Power of coil ** (kW)	Thickness / material / type of insulation (mm) ***	Stand-by-losses (W)****	Anode type
SWK-100.A	97	0,82	0,6 / 1,0 MPa	25	65/PUR/NR	33	AMW.M8.450
SWK-120.A	111	1,0	0,6 / 1,0 MPa	30	65/PUR/NR	36	AMW.M8.450
SWK-140.A	134	1.1	0.6 / 1.0 MPa	32	65/PUR/NR	38	AMW.M8.450

- \*\* Following parameters 80/10/45 C (heating water temp./ feed water temp.), flow rate of heating water though the coil 2,5 m³/h.
- \*\*\* Insulation: R- to be dismounted, NR- not to be dismounted.
- \*\*\*\* In line with EU Commission resolution no. 812/2013, 814/2013.



#### SE



Vertical hot water cylinders perfect to store domestic hot water.

#### Additional equipment

Immersion heaters can be installed in the cylinder: GRW-1,4kW/230V; GRW-2,0kW/230V; GRW-3,0kW/230V; GRW-4,5kW/400V for all capacities, and GRW-6,0kW/400V in capacities up to 250l.

#### Most important advantages

#### Advanced technology production

- automation provides full repeatibility of the process and high precision
- evenly applied layer of enamel with optimal thickness creates the highest quality protection against corrosion

#### Unbeatable quality

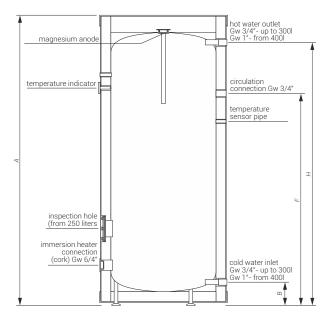
- products are made of the steel grades selected by our verified suppliers
- each device undergo leakage tests and coating checks quality control

#### High quality thermal insulation and aesthetic design

- effective thickness of thermal insulation minimises energy losses
- esthetic design and resistance to mechanical damage as it's made out of solid ABS material

#### **Dimensions**

type SE



	Diameter (mm)	A (mm)	B (mm)	C (mm)	D (mm)	E (mm)	F (mm)	G (mm)	H (mm)	l (mm)
SE-140	500	1435	111	-	-	-	993	-	1301	-
SE-200	595	1610	127	-	-	-	1109	-	1464	-
SE-250	695	1380	127	-	-	-	943	-	1230	-
SE-300	695	1615	127	-	-	-	1093	-	1464	-
SE-400	755	1660	124	-	-	-	1125	-	1507	-
SF-500	854	1800	136	_	_	_	1220	_	1584	_


Туре	Storage capacity (I)	Surface area of coil (storage / coil) (MPa)	Power of coil ** (kW)	Thickness / material / type of insulation (mm)***	Anode type
SE-140	140	0,6	65	53/EPS/R	AMW.400
SE-200	210	0,6	48	65/PUR/NR	AMW.M8.450
SE-250	255	0,6	85	67/EPS/R	AMW.M8.450
SE-300	305	0,6	92	67/EPS/R	AMW.M8.450
SE-400	380	0,6	98	72/EPS/R	AMW.M8.450
SE-500	485	0,6	83	72/EPS/R	AMW.M8.400

- \*\* Following parameters 80/10/45 C (heating water temp./feed water temp./domestic water temp.), flow rate of heating water through the coil 2,5 m3/h.
- \*\*\* Insulation: R- to be dismounted, NR- not to be dismounted.



# Jacket cylinder vertical- horizontal

#### **SP 180**



Water jacket cylinders with a very large heating surface that can be mounted in vertical or horizontal position.

#### Additional equipment

Immersion heaters can be installed in the cylinder:

GRW-1,4kW/230V; GRW-2,0kW/230V; GRW-3,0kW/230V lub GRW-4,5kW/400V.

SP-180 hangers enable horizontal and vertical mounting (SP-180.A model cannot be hanged).

#### Most important advantages

#### High power and efficiency

- thanks to tank construction it is characterised with the largest surface of heat transfer
- SP-180 cylinder provides 30% more power and efficiency compared to 200 liters traditional cylinder with a heating coil
- it ensures higher comfort of use and faster hot water production than in 200l cylinder with coil

#### Energy efficiency class A

- SP-180.A cylinder ensures highest thermal insulation class.
- heat losses are reduced up to 50% comparing to cylinder class C!
- in comparision with cylinder class C it saves up to 380 kWh annually on energy efficiency

#### Vertical and horizontal installation

- special construction of cylinder and mounting bracket enable mounting the cylinder in vertical or horizontal position (standing or hanging)
- additional hangers should be used
- ATTENTION: Cylinder SP-180.A can be mounted only in standing position.

#### Corrugated walls technology

- corrugated walls additionally enlarge heating surface
- possibility to install cylinders in closed systems (with jacket rated pressure 0,3 MPa)

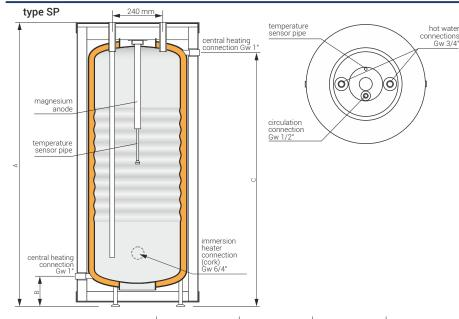
#### Advanced technology production

- welding and enamelling are the key factors in cylinder production process.
- automation provides full repeatibility of the process and high precision
- evenly applied layer of enamel with optimal thickness creates the highest quality protection against corrosion

#### Unbeatable quality

- products are made of the steel grades selected by our verified suppliers
- each device undergo leakage tests and coating checks quality control

#### **Dimensions**



	Diameter (mm)	A (mm)	B (mm)	C (mm)
SP-180.A	698	1618	160	1392
SP-180	595	1500	132	1364

Туре	Storage capacity total / DHW / CH (I)	Surface of heat transfer (m²)	Rated pressure (cylinder / coil) (MPa)	Cylinder power ** (kW)	Thickness / material / type of insulation *** (mm)	Stand-by losses **** (W)	Anode type
SP-180.A	183 / 140 / 43	1,6	0,6 / 0,3	48	100/PUR/NR	33	AMW.M8.450
SP-180	183 / 140 / 43	1,6	0,6 / 0,3	48	62/EPS/R	76	AMW.M8.450

- \*\* Following parameters 80/10/45 C (heating water temp./ feed water temp./ domestic water temp.), flow rate of heating water though the coil 2,5 m³/h.
- \*\*\* Insulation: R- to be dismounted, NR- not to be dismounted.
- \*\*\*\* In line with EU Commission resolution no. 812/2013, 814/2013.



# SW/SWZ



Cylinders with heating coil, perfect to co-operate with central heating boiler.

#### Additional equipment

Immersion heaters can be installed in the cylinder: GRW-1,4kW/230V; GRW-2,0kW/230V; GRW-3,0kW/230V; GRW-4,5kW/400V in capacities up to 100l and GRW-6.0kW/400V in capacities up to 250l.

#### Technical data

#### Most important advantages

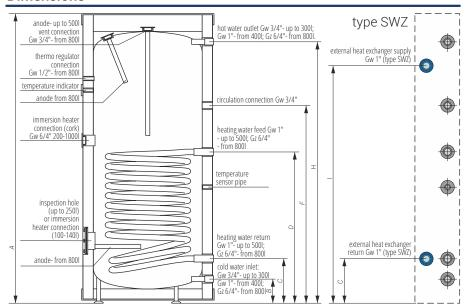
#### Advanced technology production

- automation provides full repeatibility of the process and high precision
- evenly applied layer of enamel with optimal thickness creates the highest quality protection against corrosion

#### Unbeatable quality

- products are made of the steel grades selected by our verified suppliers
- each device undergo leakage tests and coating checks quality control

#### **Dimensions**



	Diameter (mm)	A (mm)	B (mm)	C (mm)	D (mm)	E (mm)	F (mm)	G (mm)	H (mm)	(mm)
SW-100	500	1195	111	214	727	-	817		1064	-
SW-120	500	1365	111	214	851	-	916	-	1235	-
SW-140 SWZ-140	500	1435	111	214	851	-	916		1305	1200
SW-200 SWZ-200	595	1610	127	258	813	-	903	-	1464	1334
SW-250 SWZ-250	695	1380	127	241	740	-	841		1230	1116
SW-300 SWZ-300	695	1615	127	241	852	-	953	-	1464	1350
SW-400 SWZ-400	755	1660	125	254	856	-	986	-	1490	1377
SW-500 SWZ-500	854	1800	136	266	990	-	1220	-	1584	1453
SW-800	950	1937	82,5	269	929	-	1273	-	1780	-
SW-1000	1010	2002	81,5	272	987	-	1274	-	1846	-

Туре	Capacity (I)	Surface area of heat exchange (m²)	Rated pressure (cylinder / coil) (MPa)	Power of cylinder** (kW)	Power of cylinder *** (mm)	Thickness / material/ type of insulation **** (W)	Anode type
SW-100	105	0,8	0,6 / 1,0	24	53 / EPS / R	65	AMW.660
SW-120	124	1,0	0,6 / 1,0	30	53 / EPS / R	72	AMW.800
SW-140	134	1,0	0,6 / 1,0	30	53 / EPS / R	67	AMW.800
SW-200	204	1,1	0,6 / 1,0	32	65 / PUR / NR	48	AMW.M8.450
SW-250	250	1,2	0,6 / 1,0	35	67 / EPS / R	88	AMW.M8.450
SW-300	300	1,5	0,6 / 1,0	45	67 / EPS / R	94	AMW.M8.400
SW-400	375	1,7	0,6 / 1,0	50	72 / EPS / R	101	AMW.M8.500
SW-500	465	2,25	0,6 / 1,0	65	72 / EPS / R	82	AMW.M8.500
SW-800	768	2,89	0,8 / 0,6	72	80 / NEODUL / R	128	AMW.570 + AMW.570
SW-1000	939	3,45	0,8 / 0,6	89	80 / NEODUL / R	143	AMW.570 + AMW.760
SWZ-140	134	1,0	0,6 / 1,0	30	53 / EPS / R	67	AMW.800
SWZ-200	204	1,1	0,6 / 1,0	32	65 / PUR / NR	48	AMW.M8.450
SWZ-250	250	1,2	0,6 / 1,0	35	67 / EPS / R	88	AMW.M8.450
SWZ-300	300	1,5	0,6 / 1,0	45	67 / EPS / R	94	AMW.M8.400
SWZ-400	374	1,7	0,6 / 1,0	50	72 / EPS / R	101	AMW.M8.500
SWZ-500	465	2,25	0,6 / 1,0	65	72 / EPS / R	82	AMW.M8.500

<sup>\*\*</sup> Following parameters 80/10/45 C (heating water temp./ feed water temp./ domestic water temp.), flow rate of heating water though the coil 2,5 m³/h.

<sup>\*\*\*\*</sup> In line with EU Commission resolution no. 812/2013, 814/2013.



<sup>\*\*\*</sup> Insulation: R- to be dismounted, NR- not to be dismounted.

# SB/SBZ





capacities

Cylinders with double heating coil, perfect to co-operate with central heating boiler and solar collectors.

#### Additional equipment

Immersion heaters can be installed in the cylinder GRW-1,4kW/230V; GRW-2,0kW/230V; GRW-3,0kW/230V; GRW-4,5kW/400V in all capacities and GRW-6.0 kW/400V in capacities up to 250l.

#### Most important advantages

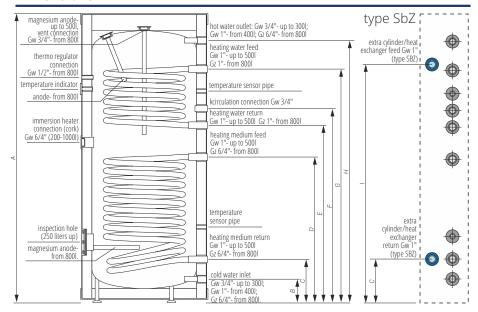
#### Advanced technology production

- automation provides full repeatibility of the process and high precision
- evenly applied layer of enamel with optimal thickness creates the highest quality protection against corrosion

#### Unbeatable quality

- products are made of the steel grades selected by our verified suppliers
- each device undergo leakage tests and coating checks quality control

#### **Dimensions**



	Diameter (mm)	A (mm)	B (mm)	C (mm)	D (mm)	E (mm)	F (mm)	G (mm)	H (mm)	(mm)
SB-200 SBZ-200	595	1610	127	258	813	903	993	1290	1464	1334
SB-250 SBZ-250	695	1380	127	241	628	747	837	1079	1230	1116
SB-300 SBZ-300	695	1615	127	241	852	981	1071	1313	1464	1350
SB-400 SBZ-400	755	1660	125	254	856	986	1076	1319	1490	1377
SB-500 SBZ-500	854	1800	136	266	990	1115	1220	1448	1584	1453
SB-800	950	1937	82,5	269	929	1105	1273	1492	1778	-
SB-1000	1010	2002	81,5	272	987	1174	1274	1475	1847	-

Туре	Storage (I)	Surface area of coil lower / upper (m²)	Rated pressure (cylinder / coil) (MPa)	Power of coil lower / upper** (kW)	Thickness / insulation material ***(mm)	Stand- by losses **** (W)	Anode type
SB-200	204	1,1 / 0,75	0,6 / 1,0	32 / 22	65/PUR/NR	48	AMW.M8.400
SB-250	246	1,0 / 0,8	0,6 / 1,0	30 / 24	67/EPS/R	90	AMW.M8.400
SB-300	296	1,5 / 0,8	0,6 / 1,0	45 / 24	67/EPS/R	96	AMW.M8.500
SB-400	366	1,7 / 0,9	0,6 / 1,0	50 / 27	72/EPS/R	98	AMW.M8.500
SB-500	455	2,25 / 1,04	0,6 / 1,0	65 / 30	72/EPS/R	84	AMW.M8.590
SB-800	757	2,89 / 1,54	0,8 / 0,6	72 / 45	80/NEODUL/R	128	AMW.570 + AMW.760
SB-1000	932	3,45 / 1,31	0,8 / 0,6	89 / 38	80/NEODUL/R	143	AMW.570 + AMW.760
SBZ-200	204	1,1 / 0,75	0,6 / 1,0	32 / 22	65/PUR/NR	48	AMW.M8.400
SBZ-250	246	1,0 / 0,8	0,6 / 1,0	30 / 24	67/EPS/R	90	AMW.M8.400
SBZ-300	296	1,5 / 0,8	0,6 / 1,0	45 / 24	67/EPS/R	96	AMW.M8.500
SBZ-400	366	1,7 / 0,9	0,6 / 1,0	50 / 27	72/EPS/R	98	AMW.M8.500
SBZ-500	455	2,25 / 1,04	0,6 / 1,0	65 / 30	72/EPS/R	84	AMW.M8.590

- \*\* Following parameters 80/10/45 C (heating water temp./ feed water temp./ domestic water temp.), flow rate of heating water though the coil 2,5 m³/h.
- \*\*\* Insulation: R- to be dismounted, NR- not to be dismounted.
- \*\*\*\* In line with EU Commission resolution no. 812/2013, 814/2013.



## SWW/SWWZ



Cylinders with a double bottom coil, perfect to co-operate with central heating boiler and an additional heating source.

#### Additional equipment

Immersion heaters can be installed in the cylinder: GRW-1,4kW/230V; GRW-2,0kW/230V; GRW-3,0kW/230V; GRW-4,5kW/400V or GRW-6,0kW/400V.

#### Most important advantages

#### Advanced technology production

- automation provides full repeatibility of the process and high precision
- evenly applied layer of enamel with optimal thickness creates the highest quality protection against corrosion

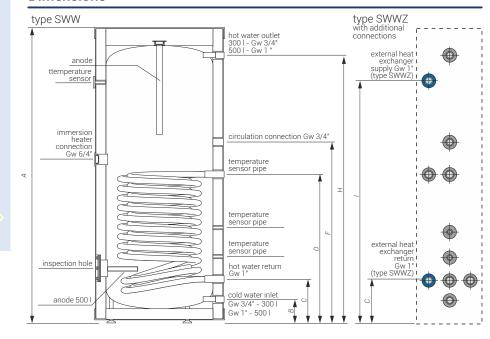
#### Unbeatable quality

- products are made of the steel grades selected by our verified suppliers
- each device undergo leakage tests and coating checks quality control

#### High quality thermal insulation and aesthetic design

- effective thickness of thermal insulation minimises energy losses
- esthetic design and resistance to mechanical damage as it's made out of solid ABS material

#### **Dimensions**



	Diameter (mm)	A (mm)	B (mm)	C (mm)	D (mm)	E (mm)	F (mm)	G (mm)	H (mm)	(mm)
SWW-300 SWWZ-300	695	1616	127	241	852	-	953	-	1464	1323
SWW-500 SWWZ-500	854	1800	136	266	990	-	1220	-	1584	1465

Туре	Storage capacity (I)	Surface area of coil external/ internal (m²)	Rated pressure (cylinder/ coil) (MPa)	Power of coil** external/ internal	Thickness / insulation material (mm)***	Stand-by lossese ****(W)	Anode type
SWW-300	292	1,5 / 1,0	06/1,0	45 / 30	67/EPS/R	94	AMW.M8.500
SWW-500	452	2,25 / 1,55	06/1,0	65 / 45	72/EPS/R	84	2xAMW.M8.400
SWWZ-300	292	1,5 / 1,0	06/1,0	45 / 30	67/EPS/R	94	AMW.M8.500
SWWZ-500	452	2,25 / 1,55	06/1,0	65 / 45	72/EPS/R	84	2xAMW.M8.400

<sup>\*\*</sup> Following parameters 80/10/45 C (heating water temp./ feed water temp./ domestic water temp.), flow rate of heating water though the coil 2,5 m³/h.

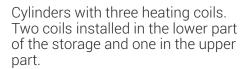


<sup>\*\*\*</sup> Insulation: R- to be dismounted, NR- not to be dismounted.

<sup>\*\*\*\*</sup> In line with EU Commission resolution no. 812/2013, 814/2013.

## SBW/SBWZ





#### Additional equipment

Immersion heaters can be installed in the cylinder: GRW-1,4kW/230V; GRW-2,0kW/230V; GRW-3,0kW/230V; GRW-4,5kW/400V or GRW-6,0kW/400V.

#### Most important advantages

#### Advanced technology production

- automation provides full repeatibility of the process and high precision
- evenly applied layer of enamel with optimal thickness creates the highest quality protection against corrosion

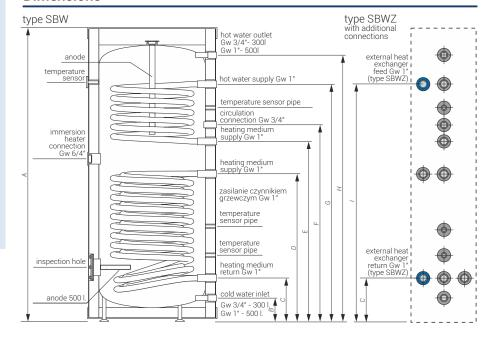
#### Unbeatable quality

- products are made of the steel grades selected by our verified suppliers
- each device undergo leakage tests and coating checks quality control

#### High quality thermal insulation and aesthetic design

- effective thickness of thermal insulation minimises energy losses
- esthetic design and resistance to mechanical damage as it's made out of solid ABS material

#### **Dimensions**



	Diameter (mm)	A (mm)	B (mm)	C (mm)	D (mm)	E (mm)	F (mm)	G (mm)	H (mm)	l (mm)
SBW-300 SBWZ-300	695	1616	127	241	853	980	1071	1313	1464	1323
SBW-500 SBWZ-500	854	1800	136	266	990	1115	1220	1448	1584	1465

Туре	Storage capacity (I)	Surface area of coil lower external/ lower internal/ upper (m²)	Rated pressure (cylinder / coil) (MPa)	Power of coil** lower external/ lower internal/ upper(kW)	Grubość / materiał izolacji (mm)***	Thickness / insulation material**** (W)	Anode type
SBW-300	288	1,5 / 1,0 / 0,8	06/1,0	45 / 30 / 24	67/EPS/R	96	AMW.M8.500
SBW-500	442	2,25 / 1,55 / 1,04	06/1,0	65 / 45 / 30	72/EPS/R	84	2xAMW.M8.400
SBWZ-300	288	1,5 / 1,0 / 0,8	06/1,0	45 / 30 / 24	67/EPS/R	96	AMW.M8.500
SBWZ-500	442	2,25 / 1,55 / 1,04	06/1,0	65 / 45 / 30	72/EPS/R	84	2xAMW.M8.400

<sup>\*\*</sup> Following parameters 80/10/45 C (heating water temp./ feed water temp./ domestic water temp.), flow rate of heating water though the coil  $2.5 \text{ m}^3/h$ .



<sup>\*\*\*</sup> Insulation: R- to be dismounted, NR- not to be dismounted.

<sup>\*\*\*\*</sup> In line with EU Commission resolution no. 812/2013, 814/2013.

## **SWPC**



Cylinders with very big heating coil. Perfect for co-operation with the heat pump.

#### Additional equipment

Immersion heaters can be installed in the cylinder: GRW-1,4kW/230V; GRW-2,0kW/230V; GRW-4,5kW/400V.

#### Most important advantages

#### Advanced technology production

- automation provides full repeatibility of the process and high precision
- evenly applied layer of enamel with optimal thickness creates the highest quality protection

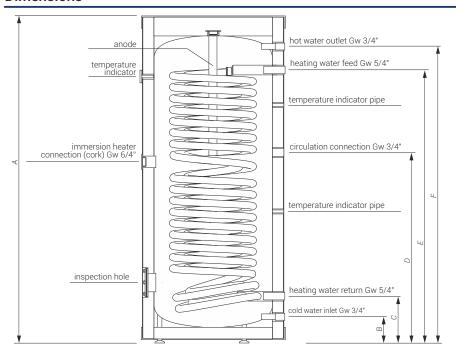
#### Unbeatable quality

- products are made of the steel grades selected by our verified suppliers
- each device undergo leakage tests and coating checks quality control

#### Heating coil with very large surface area

- double heating coil with very large heating surface area of 4,22 m<sup>2</sup>
- deal for co-operation with the heat pump

#### **Dimensions**



	Diameter	A	B	C	D	E	F
	(mm)	(mm)	(mm)	(mm)	(mm)	(mm)	(mm)
SWPC-300	695	1616	127	237	953	1354	1464

Туре	Capacity (l)	Surface area of coil (m²)	Rated pressure (cylinder / coil) (MPa)	Power of coil** (kW)	Stand-by losses (mm)***	Stand-by losses**** (W)	Anode type
SWPC-300	275	4,22	0,6 / 1,0	120 / 36	67/EPS/R	96	AMW.M8.590

- Following parameters 80/10/45 C (heating water temp./ feed water temp./ domestic water temp.), flow rate of heating water though the coil 2,5 m³/h.
- \*\*\* Insulation: R- to be dismounted, NR- not to be dismounted.
- \*\*\*\* In line with EU Commission resolution no. 812/2013, 814/2013.



# Vertical hot water cylinders with CH buffer

## **SWVPC**



Cylinders with large heating coil. Perfect for co-operation with the heat pump.

#### Most important advantages

#### Compact size

 space saved in the boiler room due to the combination of DHW cylinder and CH buffer in one piece

#### Large heat transfer area

large heat transfer area enables cooperation with the heat pump

#### Elimination of cold zone in the tank

 by heating the domestic hot water tank starting from the bottom is heated full tank capacity

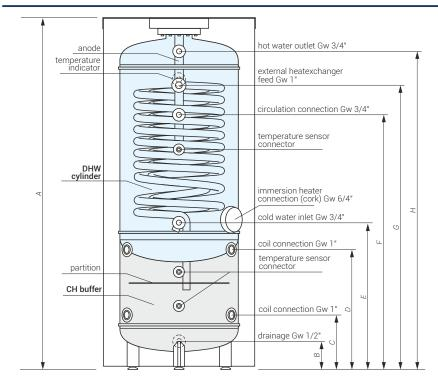
#### Easy installation

 modern design and combination of heating coil with the buffer tank allows for easier connection to the installation

#### Partition in the buffer tank

 the partition prevents mixing of hot water feeding the CH system and cold water returning from the system

#### **Dimensions**



	Diameter	Α	, В 、	С	D	Е	F	G	Н
	(mm)	(mm)	(mm)	(mm)	(mm)	(mm)	(mm)	(mm)	(mm)
SWVPC-200/100	695	1610	127	231	530	644	1156	1299	1454

#### Additional equipment

Immersion heaters can be installed in the cylinder: GRW-1,4kW/230V; GRW-2,0kW/230V; GRW-4,5kW/400V

Туре	Storage capacity full / DHW / CH / c.o. (I)	Surface area of heat transfer (m²)	Rated pressure (DHW cylinder / CH buffer) (MPa)	Power of cylinder** (kW)	Power of cylinder (mm)***	Thickness/ insulation material**** (W)	Anode type
SWVPC-200/100	308/201/107	2,6	0,6 / 0,3	70	67/PUR/NR	56	AMW.M8.400

<sup>\*\*</sup> Following parameters 80/10/45 C – (heating water temp./ feed water temp./ domestic water temp.), flow rate of heating water though the coil 2,5 m³/h.



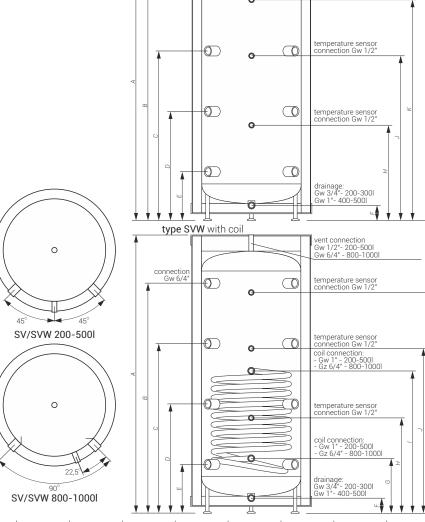
<sup>\*\*\*</sup> Insulation: R- to be dismounted, NR- not to be dismounted.

<sup>\*\*\*\*</sup> In line with EU Commission resolution no. 812/2013, 814/2013.

# SV/SVW



Ideal to store domestic hot water from different sources of heat, eg. 2 central heating boilers and solar collectors.



type SV

	Diameter (mm)	A (mm)	B (mm)	C (mm)	D (mm)	E (mm)	F (mm)	G (mm)	H (mm)	I (mm)	J (mm)	K (mm)
SV-200	595	1616	1322	970	618	266	125	-	554	-	911	1239
SV-300	692	1596	1338	973	611	249	126	-	544	-	940	1249
SV-400	755	1643	1368	996	626	256	124	-	550	-	947	1278
SV-500	854	1761	1446	1051	656	261	130	-	629	-	1064	1379
SV-800	950	1947	1500	1120	740	360	-	-	581	-	1120	1500
SV-1000	950	2132	1774	1280	815	340	-	-	581	-	1303	1774
SVW-200	595	1616	1322	970	618	266	125	256	554	811	911	1239
SVW-300	692	1596	1338	973	611	249	126	239	544	850	940	1249
SVW-400	755	1643	1368	996	626	256	124	246	550	856	947	1278
SVW-500	854	1761	1446	1051	656	261	130	251	629	974	1064	1379
SVW-800	950	1947	1500	1120	740	360	-	360	581	1021	1120	1500
SVW-1000	950	2132	1774	1303	832	360	-	360	581	1186	1303	1774

Туре	Capacity (I)	Surface area of coil (m²)	Rated pressure (cylinder / coil) (MPa)	Thickness/insulation material*** (mm)	Stand- by losses** (W)
SV-200	210	-	0,6 / -	65/PUR/NR	54
SV-300	307	-	0,6 / -	67/EPS/R	92
SV-400	380	-	0,6 / -	72/EPS/R	94
SV-500	485	-	0,6 / -	72/EPS/R	83
SV-800	805	-	0,3 / -	80/NEODUL/R	128
SV-1000	902	-	0,3 / -	80/NEODUL/R	136
SVW-200	204	0,75	0,6 / 1,0	65/PUR/NR	54
SVW-300	300	1,5	0,6 / 1,0	67/EPS/R	96
SVW-400	375	1,7	0,6 / 1,0	72/EPS/R	98
SVW-500	465	2,25	0,6 / 1,0	72/EPS/R	82
SVW-800	776	2,89	0,3 / 0,6	80/NEODUL/R	128
SVW-1000	866	3,45	0,3 / 0,6	80/NEODUL/R	136

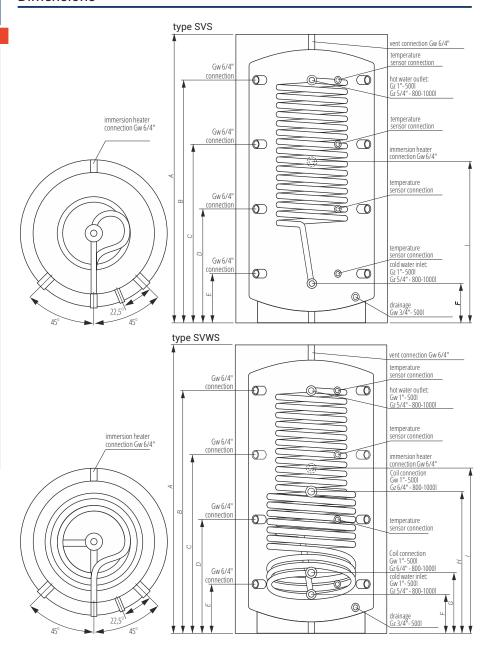
<sup>\*\*</sup> In line with EU Commission resolution no. 812/2013, 814/2013. \*\*\* Insulation: R-to be dismounted, NR-not to be dismounted.



# SVS/SVWS



Connection of CH buffer tank with domestic water heating through stainless steel coil for DHW.



	Diameter (mm)	A (mm)	B (mm)	C (mm)	D (mm)	E (mm)	F (mm)	G (mm)	H (mm)	I (mm)
SVS-500	750	1677	1450	1040	624	212	212	-	-	820
SVS-1000	950	2132	1775	1304	833	362	290	-	-	1090
SVWS-500	750	1677	1450	1040	624	212	212	307	780	820
SVWS-1000	950	2132	1775	1304	833	362	290	412	966	1090

Туре	Capacity (I) buffer / DHW coil (I)	Surface area (m2) stainless steel coil DHW / steel (m²)	Rated pressure (cylinder/ DHW coil/ steel coil) (MPa)	Thickness/ insulation material ** (mm)	Stand- by losses *** (W)
SVS-500	496/26/-	5,0/ -	0,3/0,6/-	50/PUR/NR	95
SVS-1000	902/28/-	5,5/ -	0,3/0,6/-	80/NEODUL/R	136
SVWS-500	496/26/10	5,0/1,65	0,3/0,6/1,0	50/PUR/NR	95
SVWS-1000	902/28/19	5,5/2,23	0,3/0,6/1,0	80/NEODUL/R	136

- \*\* Insulation: R- to be dismounted, NR- not to be dismounted.
- \*\*\* In line with EU Commission resolution no. 812/2013, 814/2013.

#### Cylinder accessories

	5	
	Item	Description
	ANODA.AMW.400	Magnesium anode AMW 22x420 with cork 3/4"
	ANODA.AMW.570	Magnesium anode AMW 31x570 with cork 5/4"
,	ANODA.AMW.660	Magnesium anode 21x660 with cork 3/4""
	ANODA.AMW.760	Magnesium anode AMW 31x760 with cork 5/4"
	ANODA.AMW.800	Magnesium anode AMW 21x840 with cork 3/4"
	ANODA.AMW.M8.400	Magnesium anode AMW 40x400 M8
	ANODA.AMW.M8.450	Magnesium anode AMW 33x450 M8
	ANODA.AMW.M8.500	Magnesium anode AMW 40x500 M8
,	ANODA.AMW.M8.590	Magnesium anode AMW 40x590 M8
	ANODA.ELEKTRONICZNA.L380.PL	Electronic anode (titanium) L380, with cork 6/4" for cylinders up to 500 liters
	ANODA.ELEKTRONICZNA.L430.PL	Electronic anode (titanium) L430, with cork 5/4" for enamelled cylinders capacity 800l and 1000l
	FLANSZA.GRW	Flange plug of vertical standing cylinders from 250l to 500l with the connection for immersion heater Gw 6/4"
	FLANSZA.GRW.800-1000	Flange plug for vertical standing cylinders from 800l to 1000l with the connection for immersion heater Gw 6/4"
	GRZAŁKA.GRW-1.4	Immersion heater with a thermostat GRW-1,4kW/230V, 6/4"
	GRZAŁKA.GRW-2.0	Immersion heater with a thermostat GRW-2,0kW/230V, 6/4"
	GRZAŁKA.GRW-3.0/230V	Immersion heater with a thermostat GRW-3,0kW/230V, 6/4"
,	GRZAŁKA.GRW-4,5/400V	Immersion heater with a thermostat GRW-4,5kW/400V, 6/4"
,	GRZAŁKA.GRW-6,0/400V	Immersion heater with a thermostat GRW-6,0kW/400V, 6/4"
	KLUCZ.SWK	Cork spanner 6/4" or to immersion heater (for cylinders in class A) - WMD-216
	KLUCZ.KORKA	Cork spanner 6/4" - WMD-145
•	WIESZAK.SP-180	Cylinder hangers SP-180 (1 set - 2 pcs)



#### Magnetic descalers

# MAG 1/2" MAG 3/4" MAG 1"



MAG 1/2"



MAG 3/4"



MAG 1"

Prevent pipe system from limescale build up. Free of maintenance, no operating costs.

#### Most important advantages

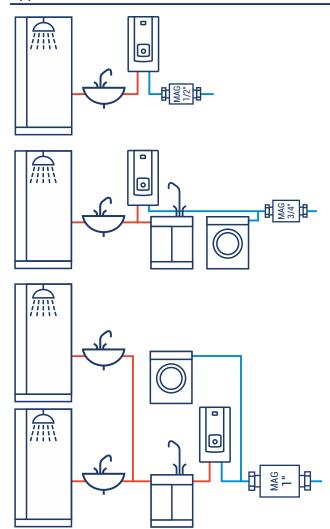
Magnetic descaler works by applying electromagnetic field to the water. The electromagnetic field changes condition of water as it passes through the pipes.

This prevents build-up of new limescale and removes the existing limescale.

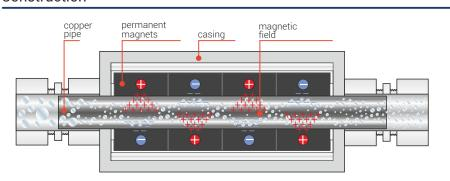
Advantages of using magnetic descalers:

- extends the life of water appliances and water piping systems
- eliminates limescale from water appliances and dishes
- preserves mineral content of drinking water

#### **Application**



#### Construction



Туре	Efficiency ( l/h )	Dimensions (mm)
MAG 1/2"	600	81 x 41
MAG 3/4"	900	87 x 41
MAG 1"	1200	118 x 55

# Heat pumps

#### Advantages:

- energy-efficient solution using renewable energy resources
- amount of gained heat energy is a few times higher than electrical energy used







# HPSW-2/250



Pump with 250l cylinder ideal for household. Additionally it enables water heating by built-in coil or immersion heater.

#### Additional equipment

Туре	Photo	Description
CZUJNIK WE-019/01	0	Temperature sensor in DHW cylinder

#### Technical data



#### **Energy-saving exploitation**

• the highest efficiency class in scale from A to F

#### Easy installation in low spaces

only 1,7 m height

#### Silent operation

- compressor and ventilator closed in tight capsule
- noise level is reduced to minimum

#### Multi-row evaporator- efficient and ecological solution

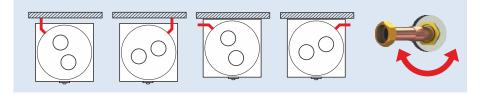
- large heat transfer surface and water heating with maximum efficiency
- requires low amount of refrigerant, which is important for environment protection

#### Advanced control system

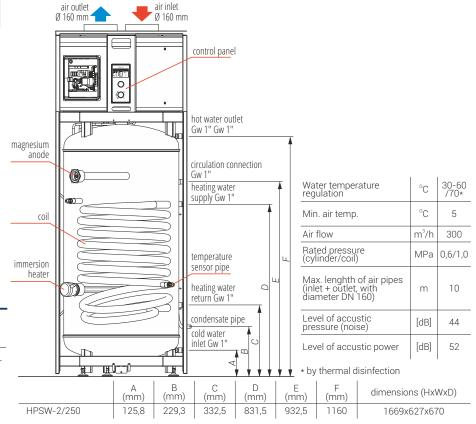
- programming water temperature and time of work through control panel
- circulation pump navigation
- economic mode: compressor activation only and if needed boiler or immersion heater
- turbo mode: fast water heating while using all heat sources

#### Universal installation

- HPSW pump allows for change of connections location
- connections can be directed to the back of device, to the side, right or left



#### **Dimensions**



Туре	Rated power pump/pump + immersion heater (kW)	COP coefficient (in acc with PN-EN 16147)	Max. power consumption pump/ pump + immersion heater (kW)	Anode type	Capacity of hot water tank (I)	Coil's area (m²)
HPSW-2/250	2,0 / 4,0	3,86 (A20/W15-45) 3,24 (A20/W10-55) 3,47 (A15/W15-45) 2,91 (A15/W10-55)	0,6 / 2,6	AMW.M8.450	250	1,2





